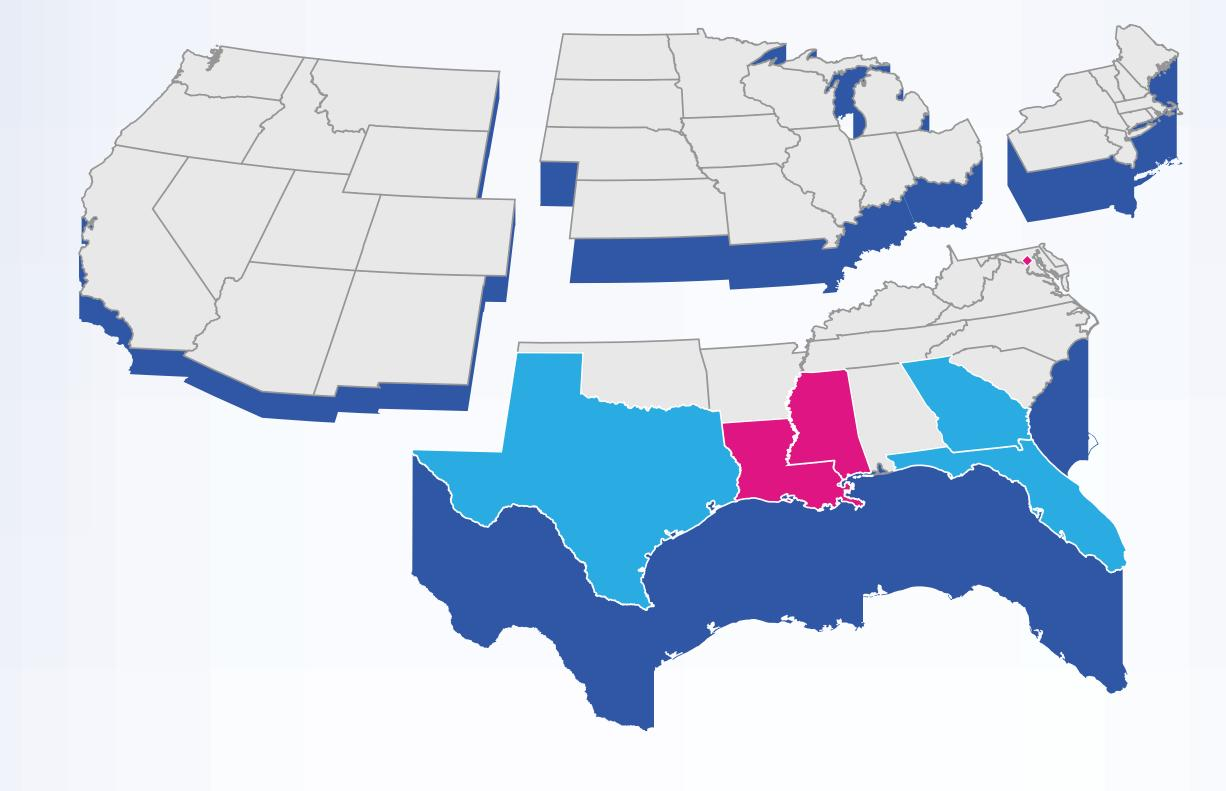
RACIAL WEALTH SNAPSHOT

African Americans and the Racial Wealth Divide

DEMOGRAPHICS



Over 47.8 million African Americans reside in the United States

Top Three States by Black Population

Texas - 3.3 million 11.7% of the population Georgia - 3.2 million

15.4% of the population

31% of the population Florida - 3.17 million **Top Three States by Black Concentration District of Columbia - 46%**

Mississippi - 37.5%

Louisiana - 32% Georgia - 31%

by Region **South** - 55%

Black Concentration

Northeast - 18%


Midwest -17%

West -10%

2018 annual median income of African Americans reached \$41,361, which is below the national average of \$61,937, and far below the White median income valued at \$70,642

INCOME


\$87.1K



ASIAN

\$70.6K





\$61.9K

NATIONAL



\$51.4K




\$41.8K



According to the U.S. Census, around 21% of African Americans live below the poverty line, compared to an overall poverty rate of 11.8%.

POVERTY RATES








UNEMPLOYMENT

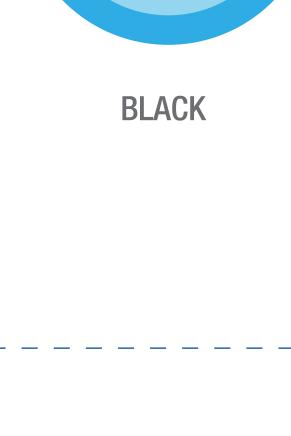
The Bureau of Labor Statistics reported a national African American unemployment


rate of 6.5%, mirrored very closely by Native American unemployment at 6.6%.











36%

WHITE



WHITE

EDUCATIONAL ACHIEVEMENT

BLACK

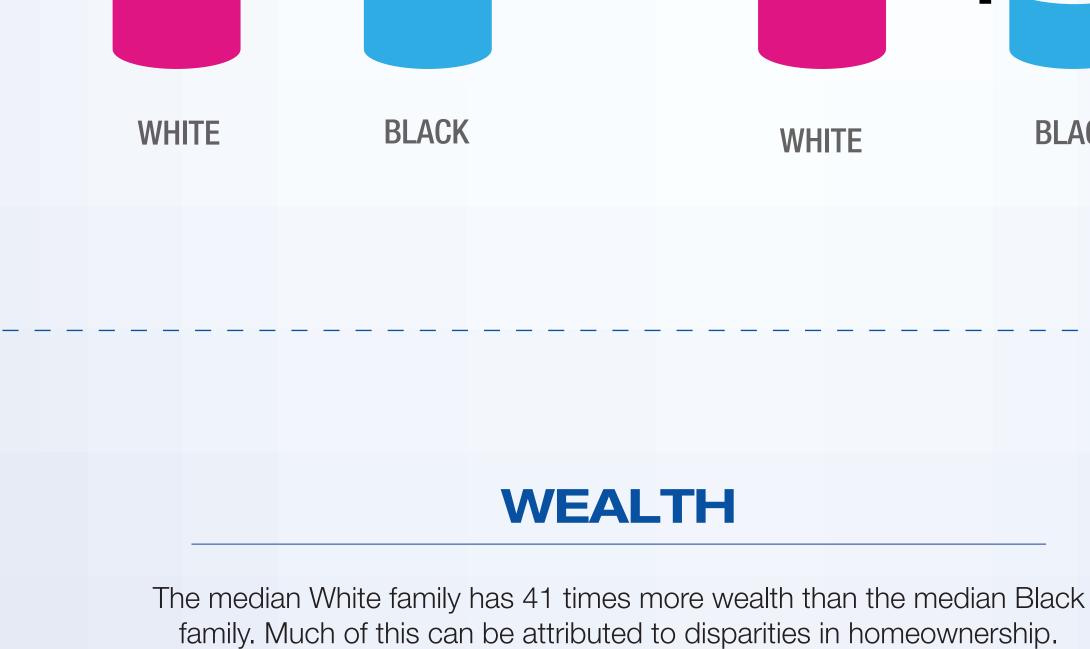


ASIAN

93% **BACHELOR'S DEGREE ATTAINMENT RATE**

Though a near 22% bachelor's attainment rate and an 88% high school graduation rate for


African Americans mark strong progress, there is still great disparity with White Americans.




HIGH SCHOOL

GRADUATION RATE







WHITE

\$147K

BLACK

\$3.6K

41x **More Wealth**

NCRC

National Community Reinvestment Coalition